
Center Stack Removal

Well, re-assembly ...but it's easy enough to figure it out from the reassembly pics

Hardware and Tool(s)



Loose Grounding trap



In/out – Tight Clearance




Two Wing-nuts Secure the ski-slope





Pull 'em & stow 'em as soon as they are clear of the holes (or use your magnet to search the carpet....)



They'll slip away....





On Assembly, seat the top-edge of the ski-slope:




And lower the trailing edge into position



(replace the studs now)







Threshold Strip (note tabs)







Slide tabs under fascia and around fixing posts



I need the center box out of the way to connect the wires, no joy working it back past the white bar even though it came out ?!?



My center-surround tabs are all broken



4 Screws in the top corners of the center box completes it.

