CHANGING A FUSE

CAUTIONS

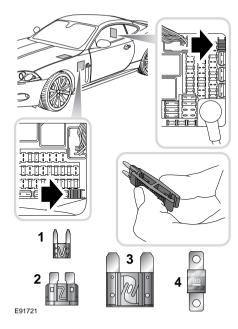
- Always turn off the ignition system and the affected electrical circuit, before replacing a fuse.
- Fit Jaguar approved replacement fuses of the same rating and type, or fuses of matching specification. Using an incorrect fuse may result in damage to the vehicle's electrical system, and can result in a fire.
- If the replacement fuse blows after installation, the system should be checked by your Jaguar Dealer.
- No attempt should be made to repair a fuse that has blown.

Note: Jaguar recommend that owners do not remove or replace relays. It is recommended that you seek qualified assistance in the event of a relay failure.

Always switch off the ignition, and the affected electrical circuit before replacing a fuse.

Fuse failure is identified by an inoperative circuit.

A special tool for removing and replacing Mini and ATO-fuses is provided in the passenger and rear seat compartment fuse boxes, together with spare fuses.



Four types of fuses are fitted in the fuse boxes:

- 1. Mini-type
- 2. ATO-type
- 3. Maxi-type
- 4. Midi-type.

If a spare fuse is used, renew it with a fuse of the same amperage rating.

Push the tool on to the suspect fuse and withdraw it.

If the wire in the fuse is broken, the fuse has blown.

Fit a new fuse using the tool.

Checking or renewing a blown fuse

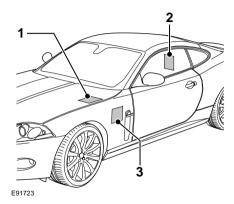
Fuse types **3** and **4** and relays, should only be replaced by qualified personnel.

Fuses are colour coded according to the amperage and the rating is also marked on each fuse.

FUSE BOX LOCATIONS

CAUTION

When a fuse box lid is removed, take care to protect the box from moisture, and refit the lid at the earliest opportunity.



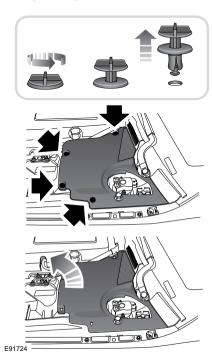
There are three separate fuse boxes fitted to the vehicle, each one containing fuses protecting a different group of circuits.

They are located in:

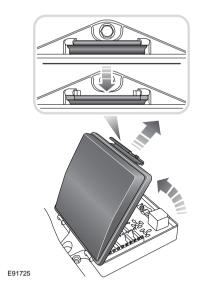
- **1.** The engine compartment
- 2. The rear seat compartment
- 3. The passenger compartment.

Engine compartment fuse box

The fuse box is located in the engine compartment on the left-hand side underneath the engine compartment left-hand cover.



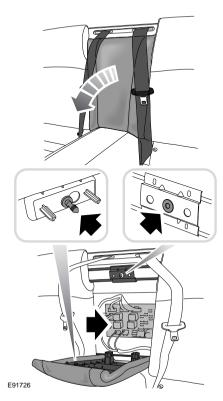
Remove the engine compartment left-hand cover.



Remove the fuse box lid by pressing the retaining lugs and lifting.

When refitting, press the fuse box lid in the area of the retaining lugs until the lid engages.

Rear seat compartment fuse box

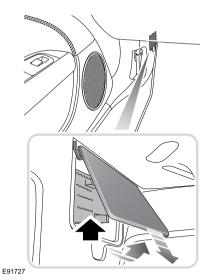


A fuse box is located behind the rear seat center section.

To remove the rear seat center section, grasp the sides of the section and pull sharply.

When refitting the rear seat center section ensure that the securing and locating pegs are aligned with their respective holes before pushing the center section fully home.

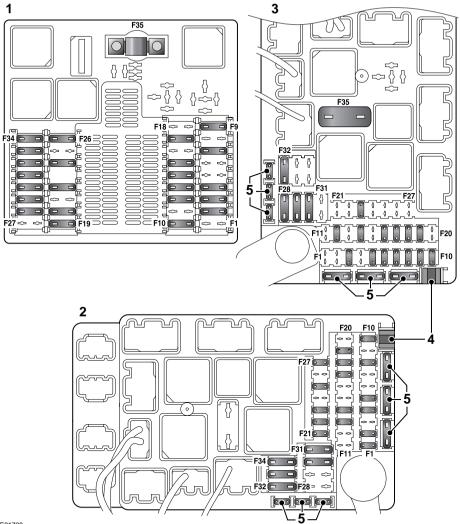
Passenger compartment fuse box



The passenger compartment fuse box is located under the left-hand side trim panel in the footwell.

To access the fuse box remove the left-hand side trim panel fuse box cover.

Fuse and relay positions



E91728

- 1. Engine compartment fuse box.
- Rear seat compartment fuse box. 2.
- 3. Passenger compartment fuse box.
- Fuse removal tool.
- 5. Spare fuses.

FUSE SPECIFICATION CHART

Engine compartment fuse box

| Fuse no | Rating (amps) | Fuse colour | Circuit |
|---------|------------------|----------------|--|
| F1 | - | - | Not used. |
| F2 | 10A | Red | Throttle motor. |
| F3 | 5A | Tan | DSC ECM; EMS ECM. |
| F4 | 30A | Green | Powerwash pump. |
| F5 | - | - | Not used. |
| F6 | - | - | Not used. |
| F7 | - | - | Not used. |
| F8 | - | - | Not used. |
| F9 | 15A | Blue | Cigar lighter heater element. |
| F10 | 15A | Blue | Horn. |
| F11 | - | - | Not used. |
| F12 | 10A | Red | 2 x variable valve timing actuator (A and B), EMS control module. |
| F13 | 10A | Red | Injectors. |
| F14 | 10A | Red | Exhaust gas recirculation valve, radiator fan controller, purge valve, mass air flow meter (N/A), diagnostic monitor tank leakage, second air injection vacuum solenoid. |
| F15 | 10A | Red | ACM/FLS. |
| F16 | - | - | Not used. |
| F17 | 15A | Blue | TCM. |
| F18 | - | - | Not used. |
| F19 | 30A | Green | Starter. |
| F20 | 40A | Orange | DSC pump. |
| F21 | - | - | Not used. |
| F22 | 20A | Yellow | DSC valves. |
| F23 | - | - | Not used. |
| F24 | 15A | Blue | Intercooler water pump. |
| F25 | - | - | Not used. |
| F26 | 40A | Orange | Windshield wiper motor. |

| Fuse no | Rating (amps) | Fuse colour | Circuit |
|---------|------------------|----------------|---|
| F27 | - | - | Not used. |
| F28 | 5A | Tan | Cluster (VAPS Power), headlamp level/Adaptive front lighting ECM. |
| F29 | 15A | Blue | Active front lighting (LH). |
| F30 | 15A | Blue | Ignition coils plus 6.8 MF capacitor. |
| F31 | 15A | Blue | Active front lighting (RH). |
| F32 | - | - | - |
| F33 | 30A | Green | UHEGO - A bank heaters. |
| F34 | 30A | Green | UHEGO - B bank heaters. |
| F35 | 80A | | Radiator fan. |

Rear seat compartment fuse box

| Fuse No | Rating (amps) | Fuse colour | Circuit |
|---------|------------------|----------------|----------------------------------|
| F1 | 25A | Clear | Passenger door zone ECM. |
| F2 | 5A | Tan | Tire Pressure Monitoring System. |
| F3 | - | - | Not used. |
| F4 | - | - | Not used. |
| F5 | 5A | Tan | Alternator sense. |
| F6 | - | - | Not used. |
| F7 | - | - | Not used. |
| F8 | 5A | Tan | Power roof logic. |
| F9 | - | - | Not used. |
| F10 | 10A | Red | Accessory connector B+. |
| F11 | - | - | Not used. |
| F12 | - | - | Not used. |
| F13 | 25A | Clear | Driver's door zone ECM. |
| F14 | 10A | Red | Navigation, power. |
| F15 | - | - | Not used. |
| F16 | - | - | Not used. |
| F17 | 10A | Red | Restraints control module. |
| F18 | 30A | Green | EPB. |

| Fuse No | Rating (amps) | Fuse colour | Circuit |
|---------|------------------|----------------|------------------------------|
| F19 | 10A | Red | S/C active exhaust. |
| F20 | - | - | Not used. |
| F21 | 15A | Blue | IHU, supply. |
| F22 | 5A | Tan | Phone, power. |
| F23 | 30A | Green | Heated rear window. |
| F24 | - | - | Not used. |
| F25 | 10A | Red | DVD, Satellite Radio, power. |
| F26 | - | - | Not used. |
| F27 | - | - | Not used. |
| F28 | - | - | Not used. |
| F29 | - | - | Not used. |
| F30 | 40A | Orange | Power roof rear quarters. |
| F31 | 30A | Green | Power Amp supply. |
| F32 | 40A | Orange | Power roof supply. |
| F33 | 30A | Green | Fuel pump module N/A or S/C. |
| F34 | 40A | Orange | Blower motor. |

Passenger compartment fuse box

| Fuse No | Rating (amps) | Fuse colour | Circuit |
|---------|------------------|----------------|--|
| F1 | - | - | Not used. |
| F2 | - | - | Not used. |
| F3 | 20A | Yellow | Keyless vehicle module. |
| F4 | - | - | Not used. |
| F5 | 5A | Tan | Instrument panel logic. |
| F6 | 15A | Blue | Air conditioning. |
| F7 | 5A | Tan | Passive Anti-Theft System (PATS) transmitter/receiver. |
| F8 | 5A | Tan | Foot brake switch. |
| F9 | 5A | Tan | Driver's mirror switch, passenger seat memory switch, passenger seat module. |
| F10 | 15A | Blue | Instrument panel (column adjust). |
| F11 | - | - | Not used. |

| Fuse No | Rating (amps) | Fuse colour | Circuit |
|---------|------------------|----------------|---|
| F12 | 10A | Red | Interior lamp switched power comprises - map, courtesy, footwell, sun visor, glove box. In-car aspirator. |
| F13 | - | - | Not used. |
| F14 | 15A | Blue | Adaptive dynamic ride control power. |
| F15 | - | - | Not used. |
| F16 | 15A | Blue | Front power point, premium audio amplifier, cooling fan. |
| F17 | 5A | Tan | OBD II. |
| F18 | 5A | Tan | Dual sun load, driver's seat module, driver's seat memory. |
| F19 | 5A | Tan | RF receiver. |
| F20 | - | - | Not used. |
| F21 | - | - | Not used. |
| F22 | - | - | Not used. |
| F23 | 10A | Red | Cabin accessory power. |
| F24 | - | - | Not used. |
| F25 | - | - | Not used. |
| F26 | - | - | Not used. |
| F27 | - | - | Not used. |
| F28 | 30A | Green | Passenger seat motor (2). |
| F29 | 30A | Green | Passenger seat motor (1). |
| F30 | 30A | Green | Driver's seat module (1). |
| F31 | - | - | Not used. |
| F32 | 30A | Green | Driver's seat module (2). |
| F33 | - | - | Not used. |
| F34 | - | - | Not used. |
| F35 | 40A | Orange | SAI Maxi fuse. |